

SMITH & FONG ACOUSTICAL PERFORMANCE TEST REPORT

SCOPE OF WORK

ASTM C423 SOUND ABSORPTION TESTING ON A FUTURA SOUND, WALL PANEL

REPORT NUMBER J0508.01-303-11-R0

TEST DATE

10/31/18

ISSUE DATE

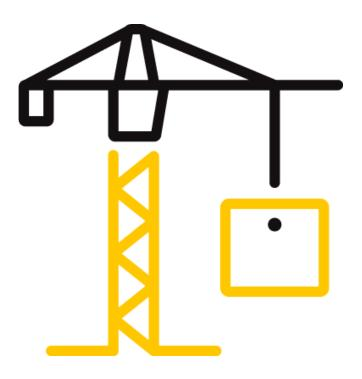
12/07/18

PAGES

9

DOCUMENT CONTROL NUMBER

RT-R-AMER-Test-2755 (10/17/18) © 2017 INTERTEK





25800 Commercentre Drive Lake Forest, California 92630

Telephone: 949-460-9600 Facsimile: 717-764-4129 www.intertek.com/building

TEST REPORT FOR SMITH & FONG

Report No.: J0508.01-303-11-R0 Date: 12/07/18

REPORT ISSUED TO

SMITH & FONG 475 6th St. San Francisco, California 94103-4706

SECTION 1

SCOPE

Intertek Building & Construction (B&C) was contracted by Smith & Fong to perform a sound absorption test. Results obtained are tested values and were secured by using the designated test method(s). The complete test data is included herein. The client provided the test specimen. All measurements were conducted in the HT test chambers at Intertek B&C located in Lake Forest, California.

This report does not constitute certification of this product nor an opinion or endorsement by this laboratory. Intertek B&C will service this report for the entire test record retention period. The test record retention period ends four years after the test date. Test records, such as detailed drawings, datasheets, representative samples of test specimens, or other pertinent project documentation, will be retained for the entire test record retention period.

For INTERTEK B&C:

COMPLETED BY:	David A. Pendleton	REVIEWED BY:	Leeland S. Hoover
	Technician II Acoustical		Laboratory Manager
TITLE:	Testing	TITLE:	Acoustical Testing
SIGNATURE:		SIGNATURE:	
DATE:	12/07/18	DATE:	12/07/18
DAP:LSH:ab			

This report is for the exclusive use of Intertek's Client and is provided pursuant to the agreement between Intertek and its Client. Intertek's responsibility and liability are limited to the terms and conditions of the agreement. Intertek assumes no liability to any party, other than to the Client in accordance with the agreement, for any loss, expense or damage occasioned by the use of this report. Only the Client is authorized to permit copying or distribution of this report and then only in its entirety. Any use of the Intertek name or one of its marks for the sale or advertisement of the tested material, product or service must first be approved in writing by Intertek. The observations and test results in this report are relevant only to the sample(s) tested. This report by itself does not imply that the material, product, or service is or has ever been under an Intertek certification program.



ACCREDITED* Testing Laboratory



Telephone: 949-460-9600 Facsimile: 717-764-4129 www.intertek.com/building

TEST REPORT FOR SMITH & FONG

Report No.: J0508.01-303-11-R0 Date: 12/07/18

SECTION 2

SUMMARY OF TEST RESULTS

SERIES/MO	DEL	Futura So	utura Sound					
SAMPLE TY	PE	Wall Pane	Vall Panel					
MOUNTING	ТҮРЕ	А	4					
DATA FILE 1/3 OCTAVE SOUND ABSORPTION COEFFICIENTS AT THE OCTAVE BAND FREQUENCIES				NRC	SAA			
NO.	125	250	500	1000	2000	4000		
J0508.01A	0.04	0.33	0.87	0.90	0.52	0.41	0.65	0.67

SECTION 3

TEST METHODS

The specimens were evaluated in accordance with the following with the exceptions stated in the Test Procedure section of this report:

ASTM C423-17, Standard Test Method for Sound Absorption and Sound Absorption Coefficients by the Reverberation Room Method

ASTM E795-16, Standard Practices for Mounting Test Specimens During Sound Absorption Tests

SECTION 4

SPECIMEN MOUNTING

For the Type A mounting, the test specimen was placed directly against the floor of the reverberation room with the absorptive side facing the sound field. The perimeter of the specimen was sealed to the floor with duct tape.



25800 Commercentre Drive Lake Forest, California 92630

Telephone: 949-460-9600 Facsimile: 717-764-4129 www.intertek.com/building

TEST REPORT FOR SMITH & FONG

Report No.: J0508.01-303-11-R0 Date: 12/07/18

SECTION 5

EQUIPMENT

The equipment listed below meets the requirements of the test methods stated in Section 3 of this report.

INSTRUMENT	MANUFACTURER	MODEL	DESCRIPTION	ASSET #	CAL DATE
Data Acquisition Unit	National Instruments	PXIe-1073	Data Acquisition Card	INT00626	07/17
Microphone Calibrator	Norsonic	1251	Pistonphone calibrator	INT00289	08/18
Receive Room Microphone	PCB Piezotronics	378C20	Microphone and Preamplifier	INT00229	03/18
Receive Room Microphone	PCB Piezotronics	378C20	Microphone and Preamplifier	INT00230	03/18
Receive Room Microphone	PCB Piezotronics	378C20	Microphone and Preamplifier	INT00231	03/18
Receive Room Microphone	PCB Piezotronics	378C20	Microphone and Preamplifier	INT00232	03/18
Receive Room Microphone	PCB Piezotronics	378C20	Microphone and Preamplifier	INT00233	03/18
Receive Room Environmental Indicator	Comet	T7510	Temperature and Humidity Transmitter	INT00299	04/18

231

HT RECEIVE ROOM VOLUME

SECTION 6

LIST OF OFFICIAL OBSERVERS

NAME	COMPANY
Leeland S. Hoover	Intertek B&C

SECTION 7

TEST PROCEDURE

The sensitivity of the microphones was checked before measurements were conducted. Empty room sound absorption measurements were conducted before the specimen was installed. Full room sound absorption measurements were conducted after the specimen was installed.

For the empty and full room measurements, ten decay measurements were conducted at each of the five microphone positions. Data was obtained at 1/3 octave band frequencies ranging from 80 to 5000 hertz. The air temperature and relative humidity conditions were monitored and recorded during the measurements.

The specimen was returned per the client's request.



Telephone: 949-460-9600 Facsimile: 717-764-4129 www.intertek.com/building

TEST REPORT FOR SMITH & FONG

Report No.: J0508.01-303-11-R0 Date: 12/07/18

SECTION 8

TEST CALCULATIONS

The Sound Absorption Coefficient is the full room absorption minus the empty room absorption divided by the area of the sample in m². The Sound Absorption Coefficient is dimensionless.

The Noise Reduction Coefficient (NRC) rating is the arithmetic average of the sound absorption coefficients at 250, 500, 1000 and 2000 hertz. The average is rounded to the nearest multiple of 0.05.

The Sound Absorption Average (SAA) rating is the arithmetic average of the sound absorption coefficients at the frequencies ranging from 200 to 2500 hertz. The average is rounded to the nearest multiple of 0.01.

The Sound Absorption Coefficient is the full room absorption minus the empty room absorption divided by the number of units being tested. The Sound Absorption Coefficient is dimensionless.

SECTION 9

TEST SPECIMEN DESCRIPTION

SERIES/MODEL	Futura Sound
SAMPLE TYPE	Wall Panel
MOUNTING TYPE	А

4, 1212.85 mm by 1212.85mm (47.75 in by 47.75 in) panels, were arranged to produce the 2.44 m by 2.74 m (96 in by 108 in) test specimen. The total weight of the specimen was 58.059776 kg (128 lbs).The client did not supply a report drawing of the test specimen.

DESCRIPTION	THICKNESS
Futura Sound papal	19.10 mm
Futura Sound panel	0 75"
lagulation	22.17 mm
Insulation	0 87"

* - Stated per Client/Manufacturer

Photographs are included in Section 12.



TEST REPORT FOR SMITH & FONG

Report No.: J0508.01-303-11-R0 Date: 12/07/18

SECTION 10

TEST RESULTS

Telephone: 949-460-9600 Facsimile: 717-764-4129 www.intertek.com/building

TEST DATE	10/31/2018	ACCREDITED
DATA FILE NO.	J0508.01A	Testing Laboratory
CLIENT	Smith & Fong	Contracty
DESCRIPTION	Series/Model: Futura Sound , Wall Panel	
TECHNICIAN	Ryan R. Lau	
SPECIMEN AREA	5.9 m ²	
MOUNTING TYPE	A	

	EMPTY	FULL
TEMPERATURE	20.3°C	20.5°C
RH	61%	62.3%
B.P.	1017.4 mb	1017.7 mb

FREQ		UNCERTAINTY		UNCERTAINTY		RELATIVE
	ABSORPTION		ABSORPTION		COEFFICIE	UNCERTAINTY
(Hz)	(m²)		(m²)			
50	4.7	2.48	4.5	2.44	0.0	0.59
63	5.6	0.62	5.7	0.51	0.0	0.14
80	4.8	0.27	5.1	0.24	0.1	0.06
100	4.7	0.28	4.8	0.36	0.0	0.08
125	4.7	0.14	4.9	0.27	0.0	0.05
160	4.8	0.10	5.3	0.06	0.1	0.02
200	6.0	0.17	7.2	0.14	0.2	0.04
250	6.6	0.11	8.6	0.09	0.3	0.02
315	6.5	0.03	9.6	0.03	0.5	0.01
400	5.6	0.08	9.8	0.06	0.7	0.02
500	5.0	0.05	10.1	0.14	0.9	0.02
630	5.2	0.03	11.1	0.05	1.0	0.01
800	5.1	0.02	10.8	0.01	1.0	0.00
1000	5.0	0.02	10.3	0.01	0.9	0.00
1250	4.9	0.04	9.6	0.02	0.8	0.01
1600	5.0	0.01	9.0	0.01	0.7	0.00
2000	5.7	0.02	8.7	0.04	0.5	0.01
2500	5.8	0.01	8.5	0.10	0.5	0.02
3150	5.8	0.02	8.1	0.01	0.4	0.00
4000	5.8	0.00	8.2	0.01	0.4	0.00
5000	6.1	0.01	8.8	0.01	0.5	0.00
6300	6.3	0.01	8.7	0.01	0.4	0.00
8000	6.3	0.01	8.1	0.01	0.3	0.00
10000	6.3	0.01	7.5	0.01	0.2	0.00

NRC RATING	0.65 (Noise Reduction Coefficient)
SAA RATING	0.67 (Sound Absorption Average)



TEST REPORT FOR SMITH & FONG

Report No.: J0508.01-303-11-R0 Date: 12/07/18

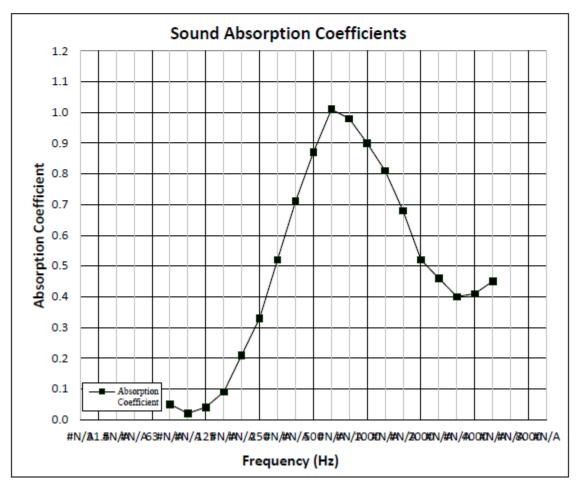
SECTION 11

RESULTS GRAPH

Telephone: 949-460-9600 Facsimile: 717-764-4129 www.intertek.com/building

TEST DATE	10/31/2018	ACCREDITED"
DATA FILE NO.	J0508.01A	Testing Laboratory
CLIENT	Smith & Fong	Converting
DESCRIPTION	Series/Model: Futura Sound , Wall Panel	
TECHNICIAN	Ryan R. Lau	
SPECIMEN AREA	5.9 m ²	
MOUNTING TYPE	A	

	EMPTY	FULL
TEMP °C	20.3°C	20.5°C
RH %	61%	62.3%
B.P. (mb)	1017.4 mb	1017.7 mb





TEST REPORT FOR SMITH & FONG

Report No.: J0508.01-303-11-R0 Date: 12/07/18

SECTION 12

PHOTOGRAPHS

Telephone: 949-460-9600 Facsimile: 717-764-4129 www.intertek.com/building




Photo No. 1 View of Product



Photo No. 2 Cross Section view of Product



Total Quality. Assured.

25800 Commercentre Drive Lake Forest, California 92630

Telephone: 949-460-9600 Facsimile: 717-764-4129 www.intertek.com/building

TEST REPORT FOR SMITH & FONG

Report No.: J0508.01-303-11-R0 Date: 12/07/18

SECTION 10

REVISION LOG

REVISION #	DATE	PAGES	REVISION
0	12/07/18	N/A	Original Report Issue